

Conductivity Sensor 5819/5819R



Conductivity Sensor 5819/5819R is a compact fully integrated sensor for measuring the electrical conductivity of seawater. Designed to be used with SeaGuard or SmartGuard data logger using AiCaP CANbus or as stand-alone sensor using RS-232/RS-422

Advantages:

- Smart Sensor for easy integration with SeaGuard and SmartGuard
- Easy integration with most loggers or systems
- Direct readout of engineering data
- Rugged and robust with low maintenance needs
- Output format AiCaP CANbus, RS-232/RS-422
- 3 depth ranges available: 300, 3000 and 6000 meters

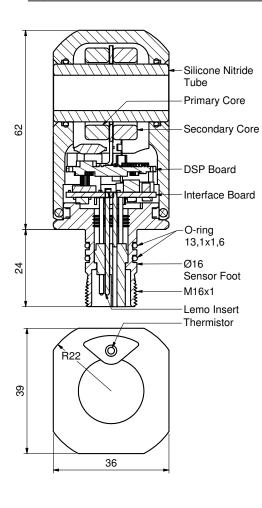
Measuring conductivity together with temperature and depth information, gives a good estimate of the salinity.

Salinity is defined as the concentration of dissolved salts, mainly sodium and chloride ions. Other important properties of seawater are again dependent on the salinity. Among these are the density and the speed of sound.

The Conductivity Sensors uses an inductive principle and is the fourth generation from Aanderaa. It offers top accuracy and stability.



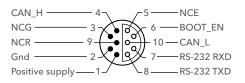
Specifications CONDUCTIVITY SENSOR



PIN CONFIGURATION

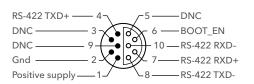
5819A, 5819B, 5819C

Receptacle, exterior view; pin= \bullet bushing=0



PIN CONFIGURATION

5819RA, 5819RB, 5819RC Receptacle, exterior view; pin=● bushing=**0**



DNC= Do Not Connect

Aanderaa Data Instruments AS Sanddalsringen 5b P.O. Box 103 Midtun 5843 Bergen, Norway

lecinical Details	
Conductivity"): Range: Resolution: Accuracy ¹⁾ : 5819C, 5819RC 5819B, 5819RB 5819A, 5819RA Response Time (90%): Typical Drift * To convert to S/m divide numbers by 10	0 – 75 mS/cm 0.002 mS/cm ±0.004 mS/cm ±0.018 mS/cm ±0.05 mS/cm <0.5 sec ²⁾ 0.001 mS/cm per month
Temperature: Range: Resolution: Accuracy ⁴¹ : 5819C, 5819RC 5819B, 5819RB 5819A, 5819RA Response Time (63%):	-5 - 40°C (23 -104°F) ³⁾ 0.002°C ±0.003°C (0.0054°F) ±0.05°C (0.032°F) ±0.05°C (0.032°F) <1.2 sec
Output format: 5819A, 5819B, 5819C 5819RA, 5819RB, 5819RC	AiCaP CANbus and RS-232 RS-422
Output Parameters:	Conductivity, Temperature, Salinity, Density and Speed of Sound, Raw data
Sampling interval:	2 sec – 255 min
Supply voltage:	5 to 14VDC
Current drain: Average: Maximum: Quiescent:	0.16 + 48 mA/S where S is sampling interval in seconds 100 mA 0.16 mA
Operating depth: Shallow Water (SW): Intermediate Water (IW) ⁵⁾ : Deep Water (DW) ⁵⁾ :	0-300 m (0-984.3 ft) 0-3000 m (0-9843 ft) 0-6000 m (0-19690 ft)
Electrical connection:	10-pin receptacle mating SP-plug
Dimension (WxDxH):	36 x 39 x 86 mm (1.4"x 1.5"x 3.4")
Weight:	240 g (8.466 oz)
Materials:	Epoxy coated titanium and ceramic bore
Accessories, not included:	Resistor Set 3719 for functional test Sensor Cable 4762, 4865 Patch Cable 4999, 3880L

⁽¹⁾ Calibrated in 208 points, referenced to accredited salinity standard

⁽²⁾Dependent on flow through cell bore

Technical Details

⁽³⁾Calibrated range is 0 to 36°C (32-96.8 °F)

⁽⁴⁾ For highest accuracy the sensor has dual temperature - internal and external
⁽⁵⁾ All deep water sensors are pressure tested to specified depth

Set-up and Config. Cable 3855 (Laboratory use only)

Internal pressure never exceeds atmospheric pressure therefore electronics and sensors are unaffected by deployment depth

The above specifications are for the stand-alone sensor only, not the installation it is utilized with.

Specifications subject to change without prior notice.



aanderaa.info@xylem.com

Aanderaa.com



Aanderaa.com/conductivity-sensor